June 2026 / Case Statistics Report

United States Bankruptcy Court
Southern District of Ohio

Filing Trend

Compared to Last Year

▲ 10.5%

Cincinnati	▲ 9.5%
Columbus	▲ 10.1%
Dayton	▲ 12.6%

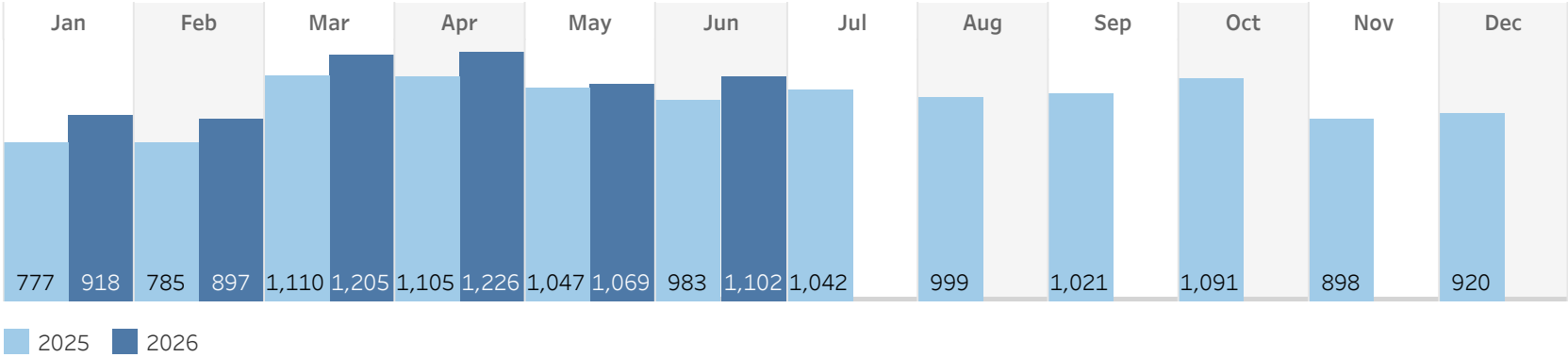

Cases Filed Last Month

Bankruptcies and Adversary Proceedings Filed or Reopened Last Month

	Chapter 7	Chapter 11	Chapter 12	Chapter 13	Total BK	Business	Pro Se %	Adversary
Cincinnati	224	0	0	77	301	0	7.6%	34
Columbus	400	2	0	162	564	4	6.7%	5
Dayton	154	0	1	82	237	2	8.9%	1
Grand Total	778	2	1	321	1,102	6	7.4%	40

Per Capita Filings

Cases Per 10,000 Residents (Based on 2020 Census Data.)

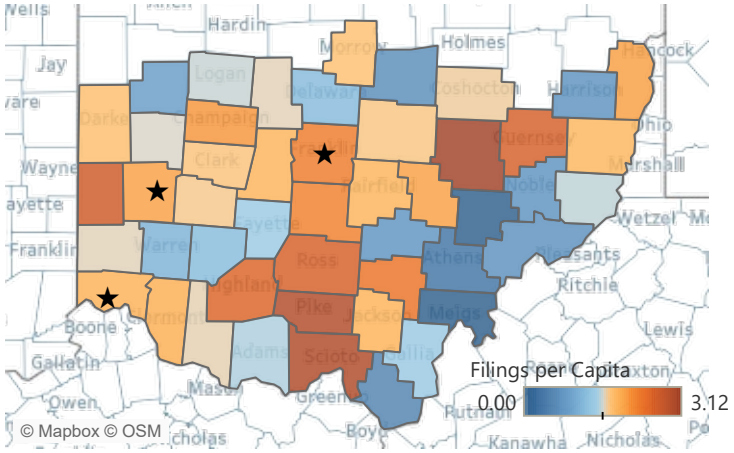

Division Breakdown

Percent of Filings Last Month

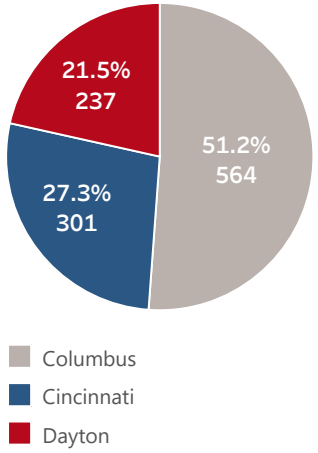

Total County Filings

Total Filings Last Month

Franklin	299
Hamilton	153
Montgomery	106
Butler	62
Clermont	39
Licking	30
Fairfield	29
Greene	28
Warren	26
Delaware	25
Clark	23

Case Chapter Trend
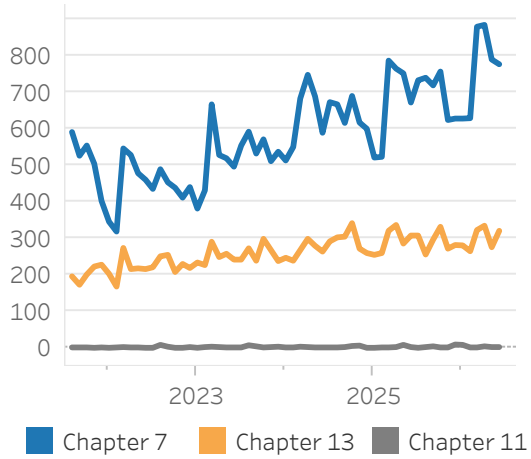
Previous Five Years